STRATEGYNZ

GOVERNMENT DEPARTMENT STRATEGIES INDEX 2015

WELLINGTON, NEW ZEALAND (25 FEBRUARY 2015)



WHAT IS A 'GOVERNMENT DEPARTMENT STRATEGY'?

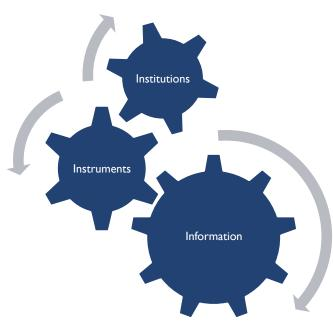
A government department strategy (GDS) must:

- be a publicly available statement or report;
- be generated by government departments with a national rather than a local focus;
- contain long-term thinking, in such a way that the strategy links to a long-term vision or aim, and ideally provide clarity over the factors that may impinge on the attainment of that vision or aim; and
- guide the department's thinking and operations over the long term (i.e. contain a work programme to achieve change over two years or more).

OUR APPROACH

- Part One: Value Proposition
- Part Two: Methodology
- Part Three: Outputs
- Part Four: Observations
- Part Five: Next Steps

PART ONE VALUE PROPOSITION



"The constraint is our ability to use our unique knowledge of the institutional tools of the public service to solve more difficult and complex problems."

Hon Bill English

Speech to the Institute of Public Administration New Zealand, 19 February 2015

- Patience as a precursor to growth
- There are four headwinds preventing growth rising inequality, reduced investment in human capital, shorttermism and reduced investment in infrastructure capital.

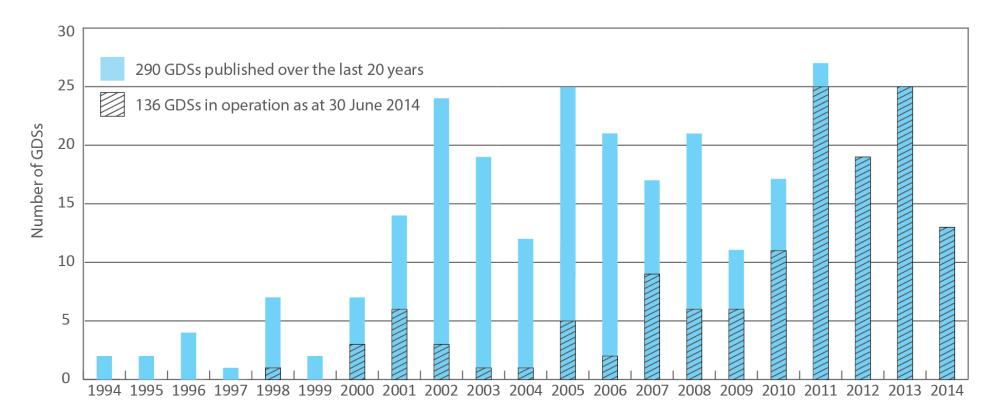
• Sociological transformation maybe at least as important as technological transformation for accelerating growth Andrew G Haldane, Chief Economist, Bank of England. Growing, fast and slow, 17 February 2015

PART TWO METHODOLOGY: ABOUT THE GDS INDEX

- There is currently no guide for departments on how to produce a GDS nor is there a register.
- The GDS Index ranks each strategy (out of 136), each department (out of 29) and each sector (out of 10) against 22 sub-elements using a scorecard.
- This is the first index on GDSs anywhere in the world.
- The results illustrate what we are doing well and more importantly what we are not.

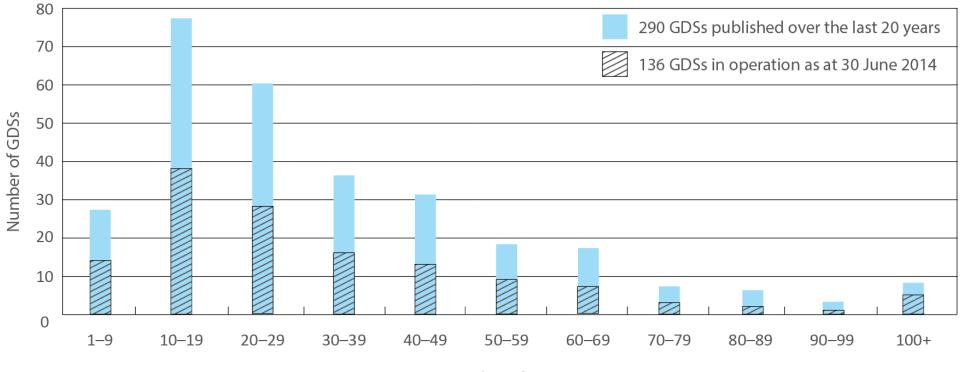


GDSs by Calendar Year



Year

GDSs by Number of Pages



Number of pages

WHAT CHARACTERISTICS UNDERLIE A GOOD GDS WHERE WE WERE – I OCTOBER 2014

Potential Radar Diagram for Working Paper 2015/01: Analysis of 136 GDSs in Operation – An in-depth review —Actual Strategy —Average Strategy

> Purpose [what]: The strategy explains what/who will benefit from the strategy being implemented, what choices/priorities are being made and outlines what success might look like. 30

> > 25 20

15

10

Alignment [quality of fit]:The strategy aligns both with internal goals (within the department) and external goals (within the overall strategy framework within the public service).

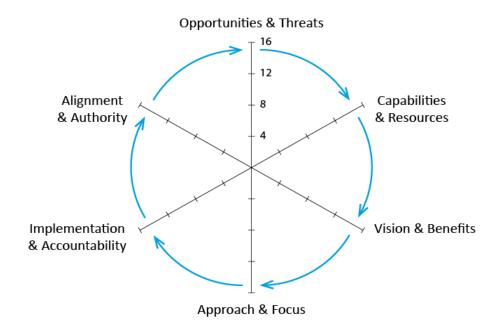
> Accountability [who is responsible]: The strategy sets out who will implement the strategy, who will report against what indicators and who will review the strategy.

Context [why]: The strategy outlines why in terms of being informed by the past, builds on the present, and optimises the future (taking into account risk/reward and the probable, possible and preferred futures).

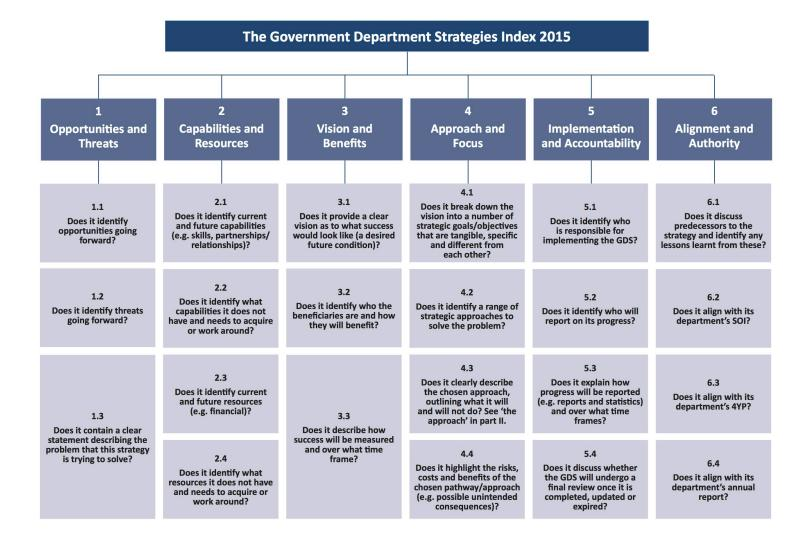
Resources [how/when/where]: The strategy sets out how it will be implemented, over what duration/timeframes, using what financial resources, assets and partnerships.

WHAT CHARACTERISTICS UNDERLIE A GOOD GDS? WHERE WE ARE TODAY – 25 FEBRUARY 2015

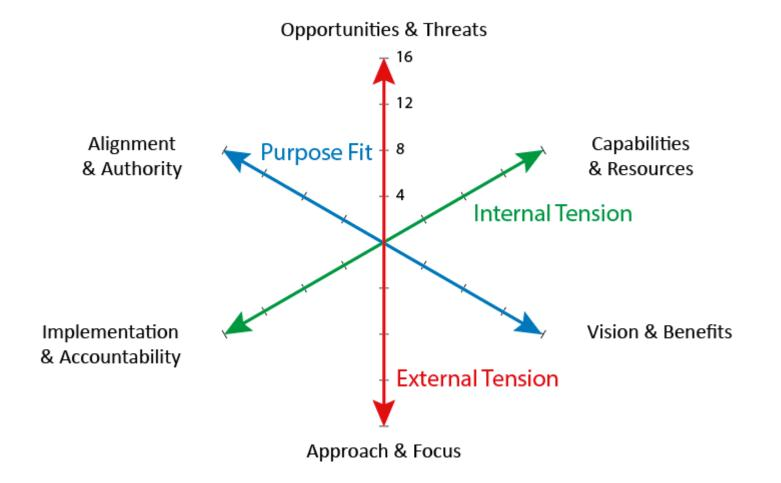
The logical sequence to create a GDS



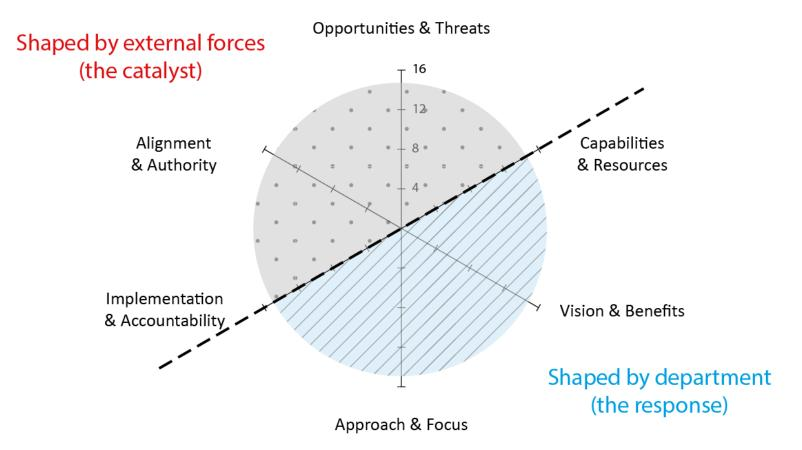





The three natural tensions that exist between elements to optimise strategy design



Understanding what departments can control



THE GDS PROFILE



M MCGUINNESS INSTITUTE

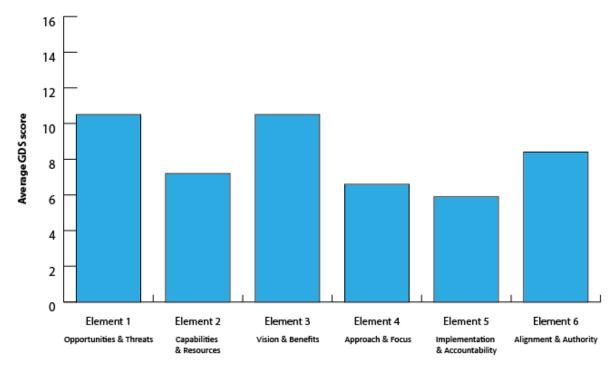
PART THREE OUTPUTS

- I. GDS Index 2015: Methodology
- 2. GDS Index 2015: Profiles (136 GDSs)
- 3. GDS Index 2015: Tables
- 4. GDS Index 2015: Observations
- 5. GDS Index 2015: PowerPoint Presentation (25 February 2015)
- 6. GDS Index 2015: Website, see <u>www.GDSIndexNZ.org</u>

M MCGUINNESS INSTITUTE

PART FOUR OBSERVATIONS

By Strategy – Average GDS Score

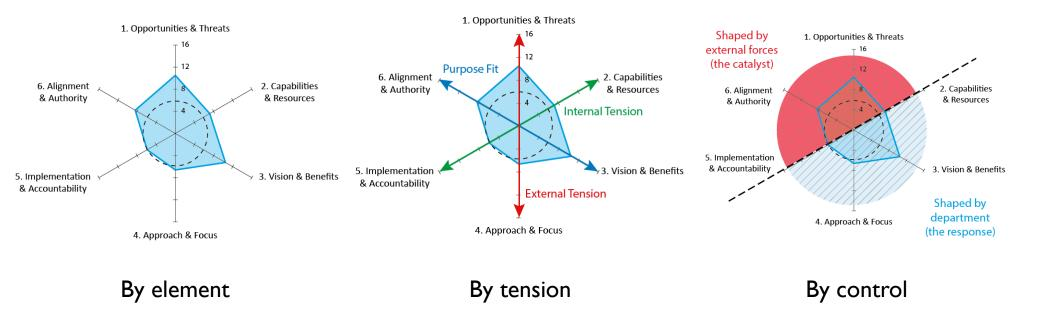


Elements



PART FOUR OBSERVATIONS

By Strategy – Average GDS Score





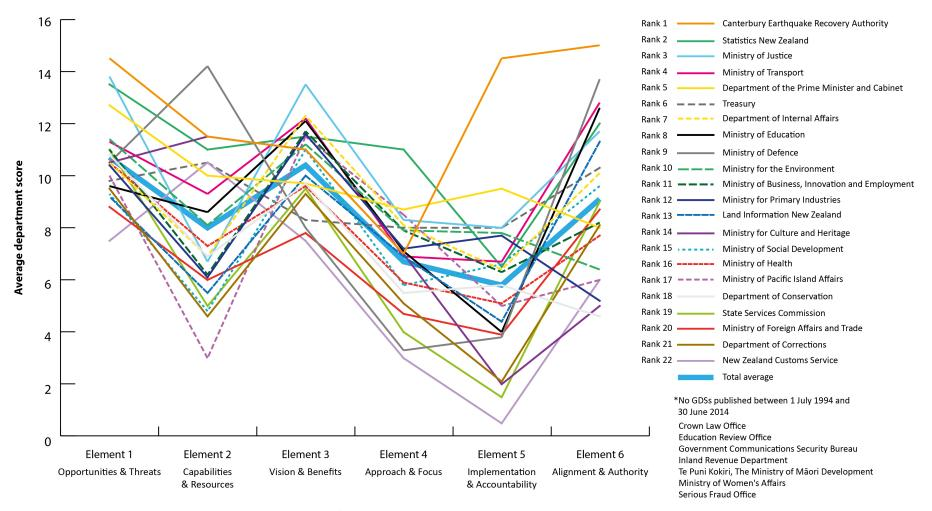
Rank By Strategy – Top Ten

Rank (out of 136)	Government department strategy (GDS)	Government department	Sector
1	Recovery Strategy for Greater Christchurch, Mahere Haumanutanga o Waitaha [GDS001]	Canterbury Earthquake Recovery Authority	Economic Development & Infrastructure Sector
1	Rising to the Challenge: The Mental Health and Addiction Service Development Plan 2012–2017 [GDS103]	Ministry of Health	Health Sector
3	Tackling Methamphetamine: An Action Plan [GDS015]	Department of the Prime Minister and Cabinet	Finance and Government Administration Sector
4	A Biosecurity Science Strategy for New Zealand, Mahere Rautaki Putaiao Whakamaru [GDS026]	Ministry for Primary Industries	Primary Industries Sector
5	Rena: Long-term Environmental Recovery Plan [GDS051]	Ministry for the Environment	Environment Sector
5	Safer Journeys: Action Plan 2013–2015[GDS129]	Ministry of Transport	Economic Development & Infrastructure Sector
7	Tau Mai Te Reo: The Māori Language in Education Strategy 2013–2017 [GDS072]	Ministry of Education	Education & Science Sector
8	Ka Hikitia: Accelerating Success 2013–2017: The Māori Education Strategy [GDS071]	Ministry of Education	Education & Science Sector
8	Safer Journeys: New Zealand's Road Safety Strategy 2010–2020 [GDS125]	Ministry of Transport	Economic Development & Infrastructure Sector
10	National Health IT Plan Update [GDS106]	Ministry of Health	Health Sector
10	Youth Crime Action Plan 2013–2023 Report [GDS114]	Ministry of Justice	Justice Sector

Rank By Department – Top Ten

Rank (out of 136)	Government department	Number of government department strategy (GDS)	Sector
1	Canterbury Earthquake Recovery Authority (CERA)	1	Economic Development & Infrastructure Sector
2	Statistics New Zealand	2	Finance and Government Administration Sector
3	Ministry of Justice (MoJ)	3	Environment Sector
4	Ministry of Transport (MoT)	6	Justice Sector
5	Department of the Prime Minister and Cabinet (DPMC)	3	Māori, Other Populations & Cultural Sector
6	Treasury	2	Finance and Government Administration Sector
7	Department of Internal Affairs (DIA)	4	Education & Science Sector
8	Ministry of Education (MoE)	7	Finance and Government Administration Sector
9	Ministry of Defence (MoD)	3	Finance and Government Administration Sector
10	Ministry for the Environment (MfE)	10	Primary Industries Sector

Rank By Department – By Element



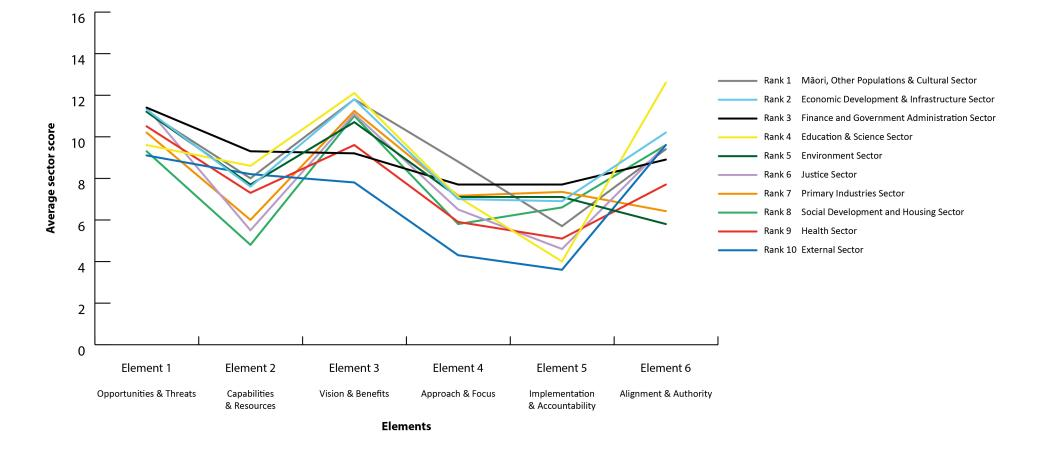
Elements



Rank By Sector

Rank (out of 136)	Sector	Number of government department strategy (GDS)	Government department
1	Māori, Other Populations & Cultural Sector	8	Department of Internal Affairs Ministry for Culture and Heritage Ministry of Māori Development, Te Puni Kōkiri Ministry of Pacific Island Affairs Ministry of Women's Affairs Statistics New Zealand
2	Economic Development & Infrastructure Sector	17	Canterbury Earthquake Recovery Authority Ministry of Business, Innovation and Employment Ministry of Transport
3	Finance and Government Administration Sector	6	Crown Law Office Department of the Prime Minister and Cabinet Government Communications Security Bureau Inland Revenue Department State Services Commission Treasury
4	Education & Science Sector	7	Education Review Office Ministry of Education
5	Environment Sector	15	Department of Conservation Ministry for the Environment
6	Justice Sector	7	Department of Corrections Ministry of Justice Serious Fraud Office
7	Primary Industries Sector	25	Land Information New Zealand Ministry for Primary Industries
8	Social Development and Housing Sector	9	Ministry of Social Development
9	Health Sector	29	Ministry of Health
10	External Sector	13	Ministry of Defence Ministry of Foreign Affairs and Trade New Zealand Customs Service

Rank By Sector – By Element



Seven Observations

- 1. GDSs tended to describe external environments more critically than their own internal realities.
- 2. GDSs often failed to document lessons learnt from past strategies or from the wider public service.
- 3. Assumptions were not well articulated.
- 4. Good structure sometimes masked bad strategy.
- 5. GDSs that were considered useful to the public sector were also considered useful for the general public.
- 6. A number of GDSs read as though they reflected a decision and then back-filled.
- 7. GDSs often failed to articulate who wins (and who might lose) from implementing the strategy.

PART FIVE NEXT STEPS

- Report to be published later this year bringing all this work together (late May)
 - History of 'goals' directing the public service (any help greatly appreciated)
 - More analysis of the data to be completed
 - Open to suggestions/discussions on way forward
 - Meeting with Hon Bill English
 - Offer to meet with CE of all government departments to discuss index





Level 2, 5 Cable Street PO Box 24-222 Wellington 6142 (04) 499 8888 www.mcguinnessinstitute.org