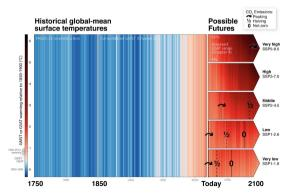


WGI

AR6: *Headlines* & *Highlights*





[Credit: NASA]

Recent changes in the climate are widespread, rapid, and intensifying, and unprecedented in thousands of years.





[Credit: Yoda Adaman | Unsplash

It is indisputable that human activities are causing climate change, making extreme climate events, including heat waves, heavy rainfall, and droughts, more frequent and severe.





[Credit: Hong Nguyen | Unspia:

Climate change is already affecting every region on Earth, in multiple ways.

The changes we experience will increase with further warming.





[Credit: Shari Gearheard | NSIDC]

There's no going back from some changes in the climate system. However, some changes could be slowed and others could be stopped by limiting warming.







[Credit: Peter John Maridable | Unsplash

Unless there are immediate, rapid, and large-scale reductions in greenhouse gas emissions, limiting warming to 1.5°C will be beyond reach.



A.1 "It is unequivocal that human influence has warmed the atmosphere, ocean and land."

A.2.2 "Global surface temperature has increased faster since 1970 than in any other 50-year period over at least the last 2000 years (high confidence)."

A.1.2 "Each of the last four decades has been successively warmer than any decade that preceded it since 1850."

INTERGOVERNMENTAL PANEL ON CLIMATE CHARGE

A.1 "It is unequivocal that human influence has warmed the atmosphere, ocean and land."

A.2.2 "Global surface temperature has increased faster since 1970 than in any other 50-year period over at least the last 2000 years (high confidence)."

A.1.2 "Each of the last four decades has been successively warmer than any decade that preceded it since 1850."

INTERGOVERNMENTAL PANEL ON CLIMATE CHANEE

A.1 "It is unequivocal that human influence has warmed the atmosphere, ocean and land."

A.2.2 "Global surface temperature has increased faster since 1970 than in any other 50-year period over at least the last 2000 years (high confidence)."

A.1.2 "Each of the last four decades has been successively warmer than any decade that preceded it since 1850."

INTERGOVERNMENTAL PANEL ON CLIMATE CHANEE

A.1 "It is unequivocal that human influence has warmed the atmosphere, ocean and land."

A.2.2 "Global surface temperature has increased faster since 1970 than in any other 50-year period over at least the last 2000 years (high confidence)."

A.1.2 "Each of the last four decades has been successively warmer than any decade that preceded it since 1850."

INTERGOVERNMENTAL PANEL ON CLIMATE CHANCE

A.2.1 "In 2019, atmospheric CO_2 concentrations were higher than at any time in at least 2 million years (high confidence), and concentrations of CH_4 and N_2O were higher than at any time in at least 800,000 years (very high confidence)."

A.2.4 "Global mean sea level has risen faster since 1900 than over any preceding century in at least the last 3000 years (high confidence)."

A.4.3 "Together, ice sheet and glacier mass loss were the dominant contributors to global mean sea level rise during 2006–2018 (high confidence). The rate of ice sheet loss increased by a factor of four between 1992–1999 and 2010–2019."

INTERGOVERNMENTAL PANEL ON CLIMƏTE CHƏNÇE

A.2.1 "In 2019, atmospheric CO_2 concentrations were higher than at any time in at least 2 million years (high confidence), and concentrations of CH_4 and N_2O were higher than at any time in at least 800,000 years (very high confidence)."

A.2.4 "Global mean sea level has risen faster since 1900 than over any preceding century in at least the last 3000 years (high confidence)."

A.4.3 "Together, ice sheet and glacier mass loss were the dominant contributors to global mean sea level rise during 2006–2018 (high confidence). The rate of ice sheet loss increased by a factor of four between 1992–1999 and 2010–2019."

INTERGOVERNMENTAL PANEL ON CLIMƏTE CHƏNÇE

A.2.1 "In 2019, atmospheric CO_2 concentrations were higher than at any time in at least 2 million years (high confidence), and concentrations of CH_4 and N_2O were higher than at any time in at least 800,000 years (very high confidence)."

A.2.4 "Global mean sea level has risen faster since 1900 than over any preceding century in at least the last 3000 years (high confidence)."

A.4.3 "Together, ice sheet and glacier mass loss were the dominant contributors to global mean sea level rise during 2006–2018 (high confidence). The rate of ice sheet loss increased by a factor of four between 1992–1999 and 2010–2019."

INTERGOVERNMENTAL PANEL ON CLIMƏTE CHƏNÇE

A.2.1 "In 2019, atmospheric CO_2 concentrations were higher than at any time in at least 2 million years (high confidence), and concentrations of CH_4 and N_2O were higher than at any time in at least 800,000 years (very high confidence)."

A.2.4 "Global mean sea level has risen faster since 1900 than over any preceding century in at least the last 3000 years (high confidence)."

A.4.3 "Together, ice sheet and glacier mass loss were the dominant contributors to global mean sea level rise during 2006–2018 (high confidence). The rate of ice sheet loss increased by a factor of four between 1992–1999 and 2010–2019."

incc

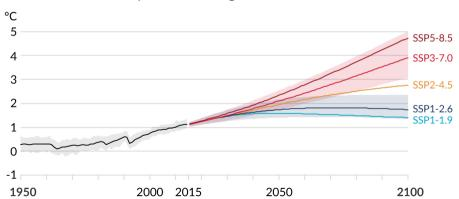
Possible climate futures

	Near term, 2021–2040		Mid-term, 2041–2060		Long term, 2081–2100	
Scenario	Best estimate (°C)	<i>Very likely</i> range (°C)	Best estimate (°C)	<i>Very likely</i> range (°C)	Best estimate (°C)	<i>Very likely</i> range (°C)
SSP1-1.9	1.5	1.2 to 1.7	1.6	1.2 to 2.0	1.4	1.0 to 1.8
SSP1-2.6	1.5	1.2 to 1.8	1.7	1.3 to 2.2	1.8	1.3 to 2.4
SSP2-4.5	1.5	1.2 to 1.8	2.0	1.6 to 2.5	2.7	2.1 to 3.5
SSP3-7.0	1.5	1.2 to 1.8	2.1	1.7 to 2.6	3.6	2.8 to 4.6
SSP5-8.5	1.6	1.3 to 1.9	2.4	1.9 to 3.0	4.4	3.3 to 5.7

B.1 "Global surface temperature will continue to increase until at least the mid-century under all emissions scenarios considered."

INTERGOVERNMENTAL PANEL ON Climate change wie UNEP

Human activities affect all the major climate system components, *Figure SPM.8* with some responding over decades and others over centuries

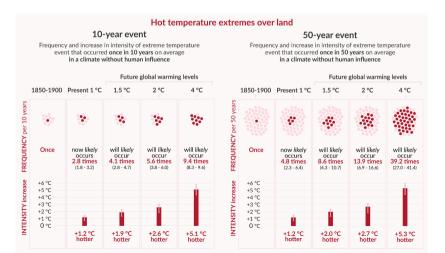


a) Global surface temperature change relative to 1850-1900

Projected changes in extremes are larger in frequency and intensity with every additional increment of global warming

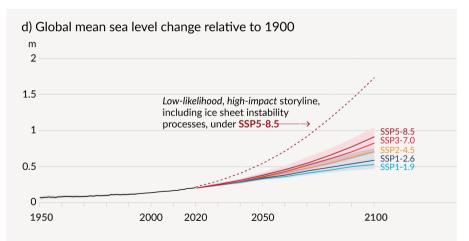
Figure SPM.6

 $(\mathbf{\hat{n}})$



INTERGOVERNMENTAL PANEL ON Climate change

Human activities affect all the major climate system components, *Figure SPM.8* with some responding over decades and others over centuries



B.5.3 "It is virtually certain that global mean sea level will continue to rise over the 21st century."

C.2.5 "Due to relative sea level rise, extreme sea level events that occurred once per century in the recent past are projected to occur <u>at least annually</u> at more than half of all tide gauge locations by 2100 (high confidence)."

B.5.4 "Relative sea level rise contributes to increases in the frequency and severity of coastal flooding in low-lying areas and to coastal erosion along most sandy coasts (high confidence)."

INTERGOVERNMENTAL PANEL ON CLIMATE CHANGE

B.5.3 "It is virtually certain that global mean sea level will continue to rise over the 21st century."

C.2.5 "Due to relative sea level rise, extreme sea level events that occurred once per century in the recent past are projected to occur at least annually at more than half of all tide gauge locations by 2100 (high confidence)."

B.5.4 "Relative sea level rise contributes to increases in the frequency and severity of coastal flooding in low-lying areas and to coastal erosion along most sandy coasts (high confidence)."

INTERGOVERNMENTAL PANEL ON CLIMATE CHANGE

B.5.3 "It is virtually certain that global mean sea level will continue to rise over the 21st century."

C.2.5 "Due to relative sea level rise, extreme sea level events that occurred once per century in the recent past are projected to occur at least annually at more than half of all tide gauge locations by 2100 (high confidence)."

B.5.4 "Relative sea level rise contributes to increases in the frequency and severity of coastal flooding in low-lying areas and to coastal erosion along most sandy coasts (high confidence)."

INTERGOVERNMENTAL PANEL ON CLIMATE CHANGE

B.5.3 "It is virtually certain that global mean sea level will continue to rise over the 21st century."

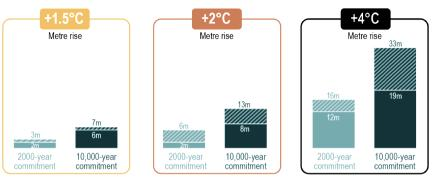
C.2.5 "Due to relative sea level rise, extreme sea level events that occurred once per century in the recent past are projected to occur at least annually at more than half of all tide gauge locations by 2100 (high confidence)."

B.5.4 "Relative sea level rise contributes to increases in the frequency and severity of coastal flooding in low-lying areas and to coastal erosion along most sandy coasts (high confidence)."

Long-term consequences: Sea level rise

Today, sea level has already increased by 20 cm and will increase an additional 30 cm to 1 m or more by 2100, depending on future emissions.

Sea level reacts very slowly to global warming so, once started, the rise continues for thousands of years.





The future...

The climate we and the young generations will experience depends on future emissions. Reducing emissions rapidly will limit further changes, but continued emissions will trigger larger, faster changes that will increasingly affect all regions. Some changes will persist for hundreds or thousands of years, so today's choices will have long-lasting consequences.